

SHORT-CIRCUIT INDICATOR TYPF MF

surface-mounted

General description

The short-circuit indicator type MF can be used in radial networks with one input and open-ring networks. The device detects short-circuits by measuring the phasecurrents. A fault is identified when the current is exceeding an adjusted threshold. Detected faults will be displayed by one LED per phase.

The fault indicator type MF consists of one weather-proof display unit for surfacemounted installation and three sensors for the current measurement of each phase. The sensors have a rigid housing and their interior is fully sealed from the environment. The sensors are divisible and can be retrofitted on the cables.

The device is power supplied by an exchangeable long-life lithium battery. To extend the battery lifetime an external power supply can be equipped as an option.

The type MF is available in two versions:

Version MF-L: The potential-free connections between the sensors

and the display unit are done by fibre optic cables. The sensors can be mounted on screened and

unscreened cables.

Version MF-S: The connections between the sensors and the

display unit are done by copper cables. The sensors must be mounted on screened cables only.



Features and Options

2nd short-circuit pass-through: Indication of a second short-circuit pass-through by double blinking

Two configurable relays: Two relays, configurable by DIP switch. Relays can be configured as permanent or wipe

contact and as NO or NC contact.

Optional reset input: For reset by recovering external power supply

Optional three relays: Third relay for low battery indication Optional sensor reset: Sensor reset on recovering network

current (only for MF-S and net current of

20A upwards)

Optional power supplies: 10-110 V DC or 110 / 230 V AC power

supply with optional lithium backup

battery

External Connectors

Connectors 1 - 2: Optional external power supply

Connectors 3 - 4: Remote test input Connectors 4 - 5: Remote reset input

Connectors 14 - 15: Blinking lamp type BL4.1 / BL6 Connectors 16 - 19: SCADA NO/NC relay contacts 1 and 2 Connectors 19 - 20: Optional SCADA NO/NC relay contact

for empty battery remote indication

Type MF-L

Optical terminals L1 - L3: 3x short-circuit sensors type LK

Type MF-S

Connectors 6 - 11: 3x short-circuit sensors type SK

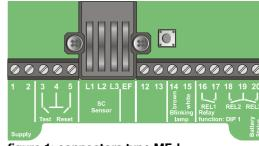


figure 1: connectors type MF-L

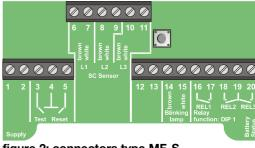


figure 2: connectors type MF-S



DATA SHEET

General Data

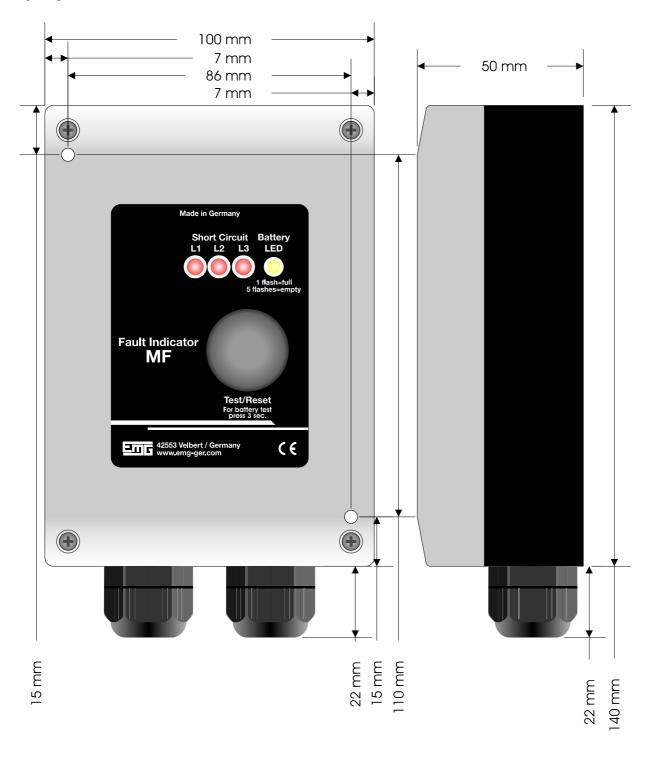
Subject	Value
MF-L short-circuit current	adjustable: 200 / 300 / 400 / 500 / 600 / 800 / 1000 * A (±10 %)
MF-S short-circuit current	adjustable: 200 / 400 / 600 / 800 / 1000 * A (±10 %)
Response delay	adjustable: 40 / 60 / 80 / 160 * ms optional: up to 16 adjustable values ranging from 20ms to 500ms
Indication unit	suitable for panel installation
Indication of a) short-circuit b) battery	a) one red LED for each phase b) one yellow LED
Reset of the indicator	 a) manual by push-button b) connection for a potential-free remote reset c) time: 1 / 2 / 4 / 8 * hours after fault d) optional: self-acting after recovering of external power supply e) optional: self-acting after recovering net current (Only for MF-S and network current of 20A upwards)
On site function test a) function test b) battery test	by push-button a) the button has to be pressed for 1 second b) the button has to be pressed for 3 seconds
Dimensions: display unit	(WxHxD) 100 mm x 162 mm x 50 mm
Protection class: display unit	IP65
Protection class: sensors	IP67
Internal type test	According to IEEE 495-2007
Operation temperature range	-20°C to +70°C
Power supply	lithium battery (LiSOCl2) type AA / 3.6V / 2600 mAh optional: 10-110 V DC with backup battery type AA / 3.6V / 2600 mAh optional: 110/230 V AC with backup battery type AA / 3.6V / 2600 mAh
SCADA contacts	2x NO/NC contacts Optional: 1x additional relay for empty battery remote indication Configurable at site by DIP switch: - contact type (NO or NC) - permanent / wipe contact (100ms) max. 230 V AC / max. 2 A / max. 30 W
Current sensors	MF-L 3x short circuit sensors type LK (fibre optic cable) MF-S 3x short circuit sensors type SK (copper cable) diameter: 22-42** mm connection cable length: 3* m (** Other diameter ranges for all standard cables are available.)

^{*} Please note: Other values can be ordered.



DATA SHEET

Display unit

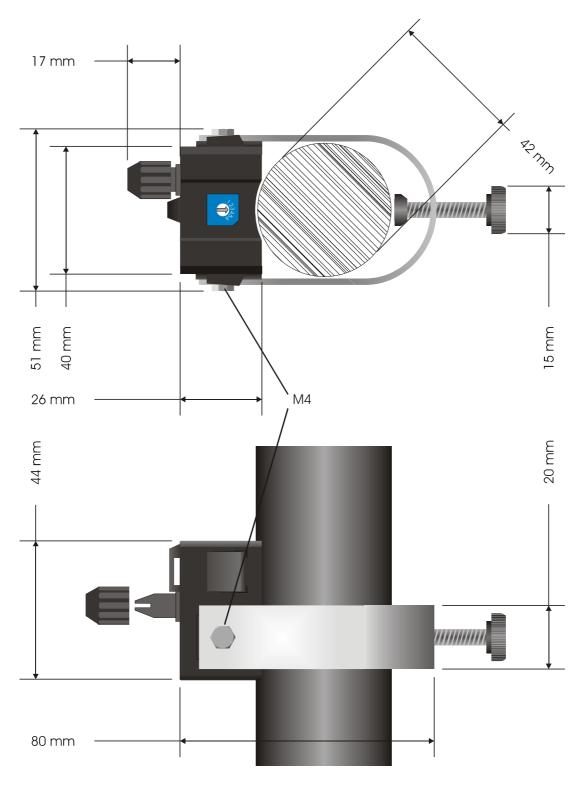


25.1662.03



DATA SHEET

Sensor type LK

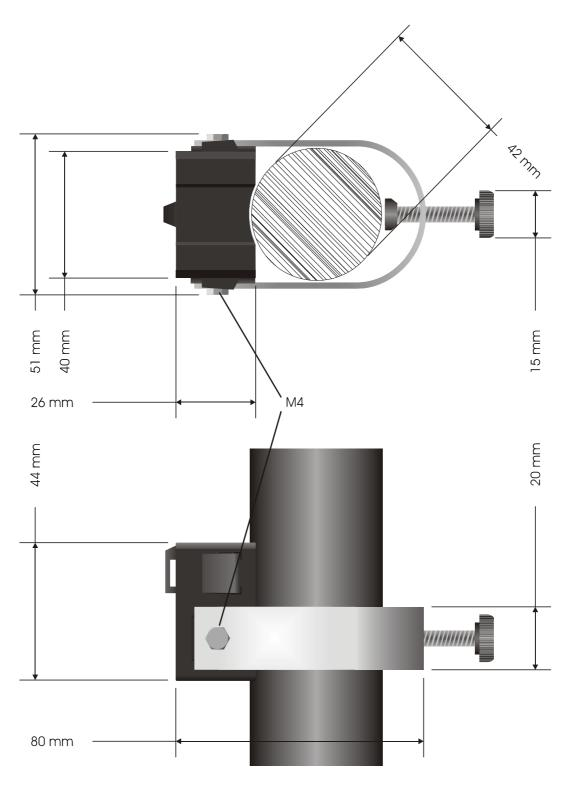


12.1424.10



DATA SHEFT

Sensor type SK



12.1469.03